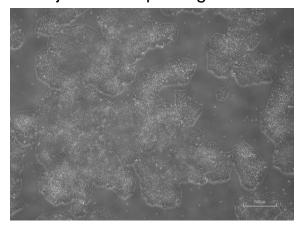
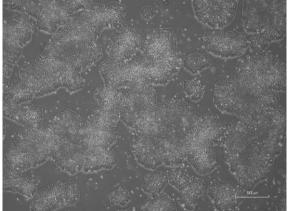
[cira-jk-0079] Morphology of iPSC colonies

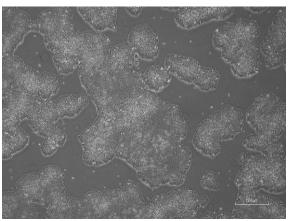
cira-jk-0079-A: passage-3



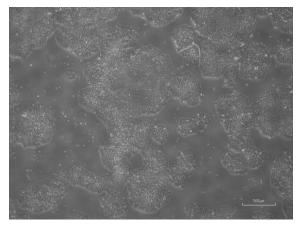
cira-jk-0079-B: passage-3



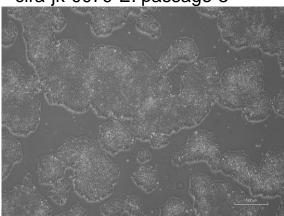
cira-jk-0079-C: passage-3



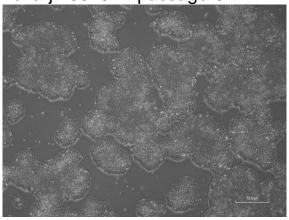
cira-jk-0079-D: passage-3



cira-jk-0079-E: passage-3



cira-jk-0079-F: passage-3



(All images were captured at 4x magnification)



This project was supported by AMED, Japan Agency for Medical Research as a research program of "Construction of comprehensive iPSC library on Japanese healthy donors".